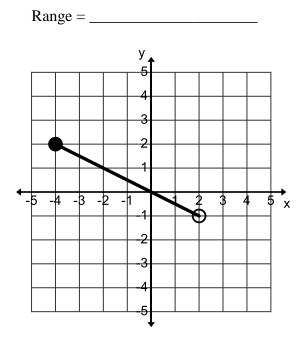
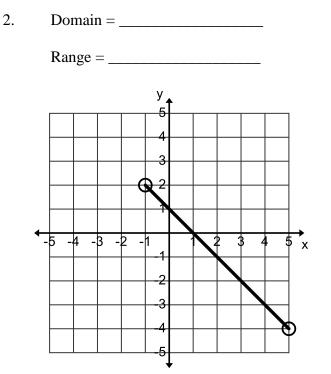
## 2-2 Domain and Range of Functions from graphs

 Name:
 \_\_\_\_\_\_
 Time>
 Start:
 \_\_\_\_\_\_
 Total Time =

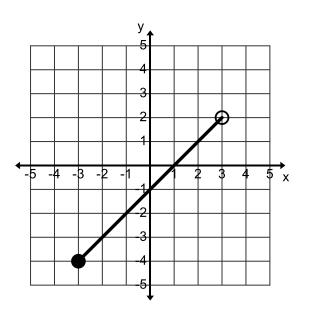
Give the domain and range of the graphs below. Give them in both interval notation and inequality notation. #4, 6, and 7 should have arrows on the ends.

1. Domain = \_\_\_\_\_



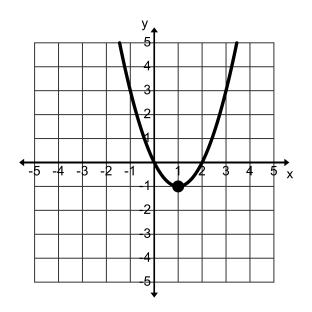


- 3. Domain = \_\_\_\_\_
  - Range = \_\_\_\_\_



4.



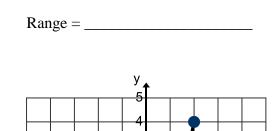


Domain = \_\_\_\_\_



-5 -4 -3 -2 -1

6.



3 2 1

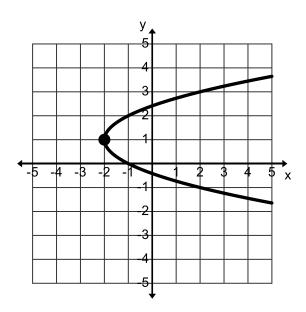
2

3

5

2 3 4



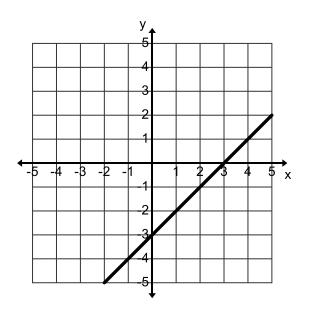


7. Domain = \_\_\_\_\_



**5** x





Range = \_\_\_\_\_

Domain = \_\_\_\_\_

